

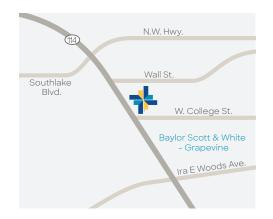
Our board certified physicians and health care providers are dedicated to providing comprehensive cardiovascular care with expertise and compassion. We are committed to the early detection, prevention and treatment of heart and vascular diseases.

Our Physicians

Richard Feingold, DO, FACC, FSCAI Randall S. Hall, DO, FACC Phillip Hecht, MD, FACC Vikas Jain, MD, FACC Randolph Lawson, MD, FACC Steven Mottl, DO Trent Pettijohn, MD, FACC Raul Santos, MD David Scherer, MD, FACC Sabrina Stone, MD, FACC Kevin Theleman, MD Thomas Waller, MD

Our Technologists

Earleen Bigio, RT (R)(CT) Laura McCain, RT (R)(CT) Bonita Zepeda-Peters, RT (R)(CT)



TheCardiovascularConsultants.com 817.912.8400

2020 W Highway 114, Suite 200 | Grapevine, TX 76051



Photography may include models or actors and may not represent actual patients. Physicians are employees of HealthTexas Provider Network, a member of Baylor Scott & White Health. @2018 Baylor Scott & White Health. HTPN_4300_2018 BID



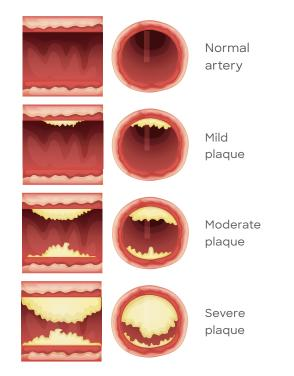
Coronary Calcium Scoring

A revolutionary advancement in detecting heart disease



What is Coronary Artery Disease?

Our bodies deposit fatty material called lipids inside our blood vessels and then gradually solidify these deposits with calcium. These "plaques" are what cause coronary artery disease.



Heart Health Facts

- Heart disease is the #1 cause of death in developed countries.
- Each year, over 1.5 million heart attacks occur in the United States.
- Annually, heart attacks account for over 500,000 deaths in the United States.
- The progression of atherosclerotic heart disease can be halted or potentially reversed when found early.

What is Calcium Scoring?

A fairly direct relationship exists between the amount of calcified plaque and the total amount of coronary artery disease. Using high-tech CT scanners, we can now measure the amount of hard, calcified plaques.

Multi-slice CT scanners are the latest innovation in Computed Tomography (CT) machines. They take more detailed pictures in a fraction of the time of previous CT scanners.

You might consider a Calcium Score Scan if you:

- have an abnormal EKG
- have hypertension
- have diabetes
- have high cholesterol
- have heart disease in your family
- smoke or have smoked in the past
- experience chest pain

A calcium score test is not advised if you are pregnant.

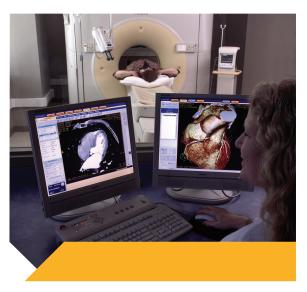


- Patients can remain in street clothing for the test.
- No preparation is required.
- Images are taken during three short breath holds.
- No injections or blood draws are needed.
- The entire examination takes less than 5 minutes.

Your Calcium Score report will include:

- A total calcium score with references to score ranges for your age group
- Individual scores for the major coronary arteries
- Images of your heart

The report will give you a disease category with some basic suggestions about how to best manage your heart health.



To schedule an appointment or for more information about Baylor Scott & White Cardiovascular Consultants, call **817.912.8400** or visit **TheCardiovascularConsultants.com**

